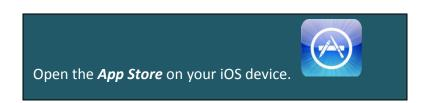
## **Download Ebooks for iPad**

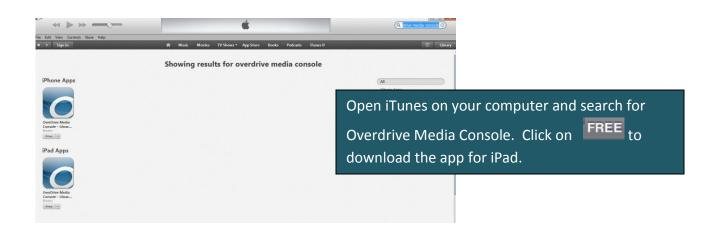




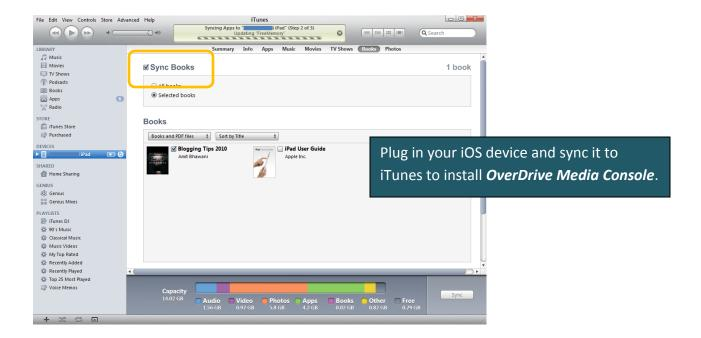
Enter *OverDrive Media Console* in the search box. Tap **Search** on the keyboard.

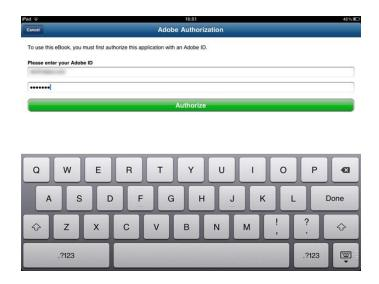
Tap **+Install** or **+Free** next to *OverDrive Media Console* from either the app details or search results screen.

## **Option 2: Install OMC using your computer**



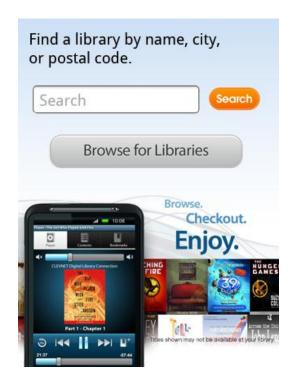







If using the app for the first time, you will be prompted to create an Adobe ID which is required for ebooks (but *not* for audio books). You can create a free Adobe ID from your iPad/iPod/iPhone or, from your computer from





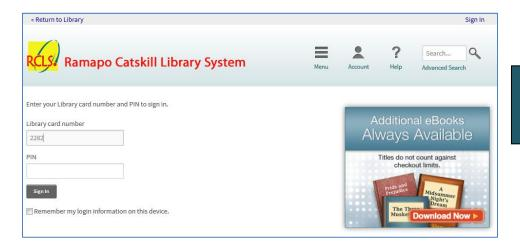
Tap the button marked Get Books+ then add a library. Enter a zip code and choose





Press the star to
bookmark Ramapo Catskill
Library System. Log into
Overdrive Media with
your library card number
and pin to start
downloading ebooks.

## **Downloading Ebooks with Overdrive Media**

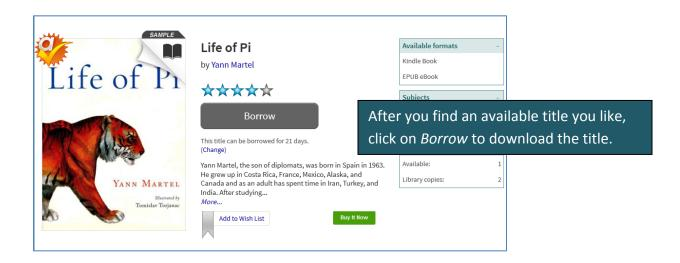



Login with your library barcode and pin.



The *upper right* hand corner of each book shows if it's **available** or *not*:

You can click on any bookmark to add it to your wishlist.





## **To Return Ebook**

